



COMPACT Series

The ideal solution for safe and comfortable bathing



COMPACT

Fixed height Care bath with transfer seat



COMPACT plus

Height adjustable Care bath with transfer seat



COMPACT solo

Height adjustable Care bath



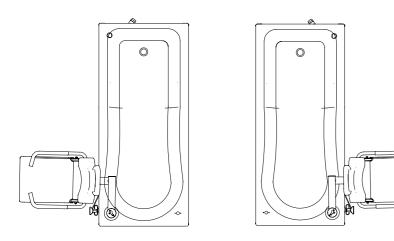
Compact care bathtub in practical versions.

The tub body of all COMPACT models impresses with an extremely ergonomic inner profile despite the small space requirement. With the transfer chair on the models COMPACT and COMPACT plus, you save yourself the need for an additional bath lift!

Thanks to the different models and various wellness and security options, the COMPACT series adapts to a wide range of requirements to fulfill individual customer needs.

COMPACT models configuration options

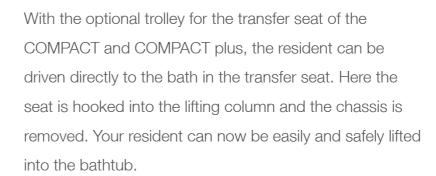
Compact Fixed height Care bath with transfer seat Lifting column for seat system on the left or right side* Compact Compact Solo Height adjustable Care bath with transfer seat Compact Solo Height adjustable Care bath with transfer seat Compact Solo Height adjustable Care bath with transfer seat Compact Solo Height adjustable Care bath with transfer seat Fixed or detachable seating system



* Lifting column left

Lifting column right

Removeable transfer seat system for COMPACT & COMPACT plus






- Seamless transition between transfer and bathing
- Use without an additional lifter
- ✓ Optional: transfer seat with care opening





I he transfer seat is placed on the optional trolley and becomes a practical transfer aid in no time at all


4




Practical click connection of the removable seating system - simple and easy to use



Lap belt ensures more security during transfer with COMPACT and COMPACT plus



Optional: transfer chair with hygiene opening



Ergonomic tub body in compact format for rooms with limited space

Height-adjustable tub, available in different lengths

Choose between a tub length of 1,600 mm and 1,700 mm. The models COMPACT solo and COMPACT plus are electronically height adjustable.

Integrated lifter with swivel function into the tub

The perfect solution to transport residents comfortably and safely into the COMPACT tubs. The use of an additional bath lift is therefore not necessary!

Removable or permanently integrated seating system

Choose your COMPACT bathtub with a permanently integrated transfer seat or removable seating system. With the detachable seat system, you can easily remove the seat from the lifting column and fasten it again with a click.

Optional: Trolley for removable seat

With the optional trolley, you can create a practical transfer chair in no time at all, which fits perfectly with your care tub. The trolley is equipped with 4 steering and braked wheels.

 $oxed{1}$ 6 $oxed{7}$



Promote the sensitive perception and relaxation of your residents!

With our exclusive wellness options.



Colored-light system (%)



The colored-light system creates a relaxing and optically stimulating atmosphere for the well being of your resident. It is equipped with a free choice of colors as well as with an automatic sequence program for color changing.

Air-Relax system (%)



The Air-Relax system offers a pleasant and stimulating effect. The pleasing sensation on the skin provides for relaxation and tranquillization, especially for agitated patients while stimulating the perfusion of the skin. The jets are specially protected to prevent bacterial contamination eliminating the need for an internal disinfection device.



Aroma system



The integrated Aroma system allows the application of various scents, that together with the warm air from the Air-Relax system and the bathing water, offer a wonderful experience for the senses of your resident. The system is easy to operate and maintenance-free. This option is only available in combination with the Air-Relax system.





While bathing, the residents can enjoy a relaxing and stimulating sound experience with the optional music sound system. Connect your device via Bluetooth or USB, and provide your individual music selection.



Technical Data

	COMPACT	COMPACT plus	COMPACT solo
Length (optional)	1.600 mm or 1.700 mm	1.600 mm or 1.700 mm	1.600 mm or 1.700 mm
Width	750 mm	750 mm	750 mm
Lifting height tub	780 mm (working height)	780 - 1.080 mm	780 - 1.080 mm
SWL Seat	150 kg	150 kg	X
SWL Tub	280 kg	280 kg	280 kg
Lifting height seat	370 - 870 mm	425 - 925 mm	X

Product Information

Ergonomic inner tub body
Electronic height adjustment via hand control (COMPACT solo, COMPACT plus)
Integrated lift column with seat for transfer (COMPACT, COMPACT plus)

Removable or permanently integrated seating system (COMPACT, COMPACT plus)

Available Options



Aroma system



Colored-light system



Air-Relax system



Music-sound system



Bluetooth-music-sound system



Automatic tub filling



Emergency function in case of power failure



Toilet seat with hygiene opening



Trolley for removable seat

BEKA Hospitec GmbH

Am Rübenmorgen 3 35582 Wetzlar-Dutenhofen info@beka-hospitec.de



- Tel +49 641 922 20-0
- Fax +49 641 922 20-20
- www.beka-hospitec.com