

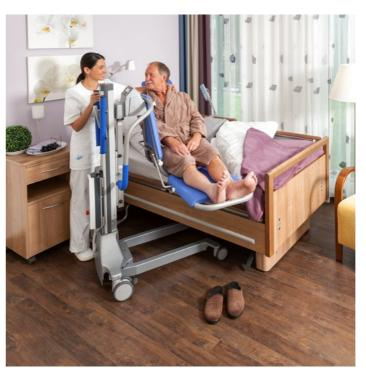


SENTA PUR L

The combi bathing lift with seat and stretcher function







The perfect tool for Transfer and bathing processes!

The SENTA PUR L combi bath lifter is the right aid to bathe residents safely and comfortably at any time, depending on their mobility level. Thanks to the optional stretcher modules, the SENTA seating lift can be easily expanded to a stretcher type lift. It is an extremely agile and easy-to-use lifter that can access any modern care bathtub.

The battery-operated electric drive enables the height to be adjusted continuously and therefore without any feelings of discomfort for the resident. With the handheld remote control, the lifter can be operated easily and safely by just one caregiver.




With the optional stretcher type modules, SENTA PUR L is also compatible with our Mobility groups 4 and 5.





Independent entry possible



Cable control with display of the battery status



hygiene opening



Optional stretcher modules with optional footrest



Easily mobile double castors, two of them with brakes



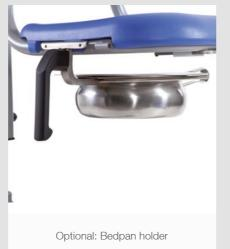
Optional: side rail for insertion on the seat with safety lock



Optional: digital patient scale



Removable PUR pad for easy cleaning



Combi bathing lift with seat and stretcher function

With the SENTA PUR L, nursing staff can comfortably transfer and bathe residents at any time, depending on their mobility. The combi bath lifter can be used very flexibly and is suitable for transfer from the care bed as well as for an independent entry of your residents.

Expandable to a stretcher type lift

With the optional stretcher modules, the SENTA PUR L can easily be expanded to a stretcher type of lift. The two wing components can be quickly and easily attached by just one caregiver. This creates great flexibility without having to provide a second lifter.

Large hygiene opening & removable PUR pad

The seat of the SENTA PUR L offers a large hygiene opening that can easily be opened and closed with a cover. The removable PUR pad enables easy cleaning and a cost-effective possibility of replacement after years of using.



The bath lift is suitable for use with all modern care bathtubs.



Technical Data

Dimensions (L x W x H)	940 x 718 x 1.375 mm
Height Adjustment	700 mm
Lowest entry height	475 mm
SWL	150 kg
Double Castors 2 x front	100 mm diameter
Double Castors 2 x back (with brakes)	125 mm diameter
Battery	24 V

Product Information

Electrically height
Emergency relea
High quality, remova
Closed Double
Cable remote with display
Stainless steel and alu

Available Options

24 V replacement battery Digital patient scale +Side rails Bedpan holder

ht adjustable

ease system

vable PUR pads

le Castors

of the battery status

uminum materials

Ń +++ Wall charger

Stretcher type modules

Footrest (Stretcher module) Additional handle (Stretcher module)

BEKA Hospitec GmbH

Am Rübenmorgen 3 35582 Wetzlar-Dutenhofen info@beka-hospitec.de



C	Tel +49 641 922 20-0
0	Fax +49 641 922 20-20
	www.beka-hospitec.com